

The Philosopher

FOUR BEDROOM HOME



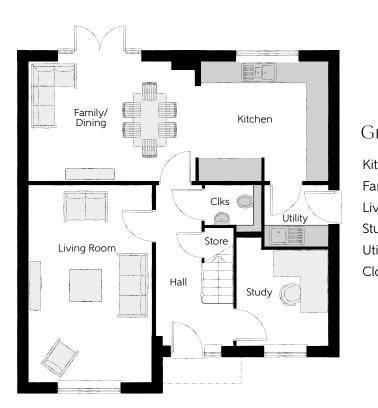


bellway.co.uk



First Floor

Bedroom 1	3.39m x 4.92m	11′1″ x 16′2″
Bedroom 1 En Suite	2.23m x 2.27m	7'4" x 7'5"
Bedroom 2	3.39m x 3.89m	11′1″ x 12′9″
Bedroom 3	2.55m x 5.03m	8'4" x 16'6" (max)
Bedroom 4	2.75m x 2.76m	9'0" x 9'1"
Bathroom	2.02m x 2.76m (max) (max)	6'8" x 9'1" (max) (max)



Ground Floor

tchen	3.71m x 3.30m	12'2" x 10'10"
amily/Dining	4.63m x 3.30m	15'2" x 10'10"
ving Room	3.39m x 5.45m	11'1" x 17'11"
udy	2.55m x 3.03m	8'4" x 9'11"
tility	1.78m x 1.71m	5'10" x 5'7"
loakroom	1.57m x 1.32m	5'2" x 4'4" (max)

Clks - Cloakroom WS - Wardrobe Space (suggestion only, wardrobe not included)

Furniture arrangements are for illustrative purposes only. Items are not included, nor to scale.

The items shown in this key may be subject to change, and positions could vary from those indicated on this floorplan. Please refer to Sales Advisor for details of your selected plot. Computer generated image shown overleaf. External finishes, landscaping and configuration may vary from plot to plot. Please refer to Sales Advisor for further details. All dimensions are approximate and should not be used for carpet sizes, appliance spaces or furniture. We operate a policy of continuous improvement and individual features such as kitchen and bathroom layouts, doors, windows, garages and elevational treatments may vary from time to time. Consequently these particulars should be treated as general guidance only and do not constitute a contract, part of a contract or a warranty. PH/CB/500/S00/D/02/H.



The Quilter

THREE BEDROOM HOME





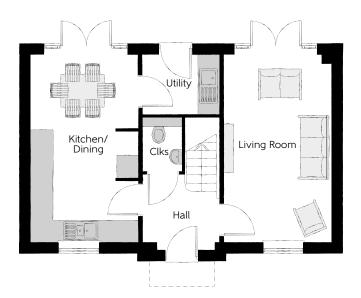
bellway.co.uk

The Quilter



First Floor

Bedroom 1	3.02m x 3.12m	9'11" x 10'3"
Bedroom 1 En Suite	2.14m x 1.62m	7′0″ x 5′4″
Bedroom 2	4.18m x 2.68m	13'8" x 8'9"
Bedroom 3	3.10m x 2.42m	10'2" x 7'11"
Bathroom	1.91m x 1.98m	6'3" x 6'6"



Ground Floor

Kitchen/Dining	2.96m x 5.19m	9'8" x 17'0"
Living Room	2.96m x 5.19m	9'8" x 17'0"
Utility	2.13m x 1.62m	7′0″ x 5′4″
Cloakroom	1.07m x 1.53m	3'6" x 5'0"

Clks - Cloakroom WS - Wardrobe Space (suggestion only, wardrobe not included)

Furniture arrangements are for illustrative purposes only. Items are not included, nor to scale.

The items shown in this key may be subject to change, and positions could vary from those indicated on this floorplan. Please refer to Sales Advisor for details of your selected plot. Computer generated image shown overleaf. External finishes, landscaping and configuration may vary from plot to plot. Please refer to Sales Advisor for further details. All dimensions are approximate and should not be used for carpet sizes, appliance spaces or furniture. We operate a policy of continuous improvement and individual features such as kitchen and bathroom layouts, doors, windows, garages and elevational treatments may vary from time to time. Consequently these particulars should be treated as general guidance only and do not constitute a contract, part of a contract or a warranty. QU/CB/500/S00/D/01/K.



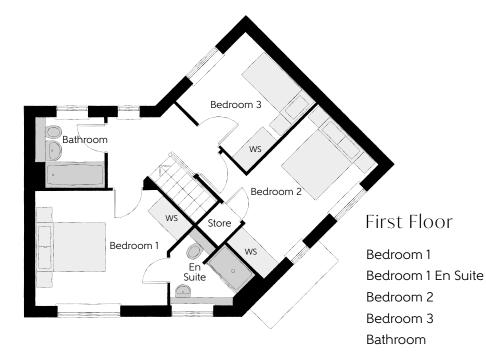
The Tanner

THREE BEDROOM HOME





bellway.co.uk



$\begin{array}{ll} 4.36m \times 3.18m & 14'4'' \times 10'5'' \\ (max) & 2.39m \times 2.09m & 7'10'' \times 6'10'' \\ (max) & 4.50m \times 3.29m & 14'9'' \times 10'10'' \\ (max) & (max) & (max) & 2.72m \times 2.76m & 8'11'' \times 9'1'' \\ 1.91m \times 1.91m & 6'3'' \times 6'3'' \end{array}$



 $\begin{array}{c} 12'4'' \times 17'0'' \\ 9'10'' \times 17'0'' \\ 4'11'' \times 4'10'' \\ (_{max}) & (_{max})'' \end{array}$

Clks - Cloakroom WS - Wardrobe Space (suggestion only, wardrobe not included)

Furniture arrangements are for illustrative purposes only. Items are not included, nor to scale.

The items shown in this key may be subject to change, and positions could vary from those indicated on this floorplan. Please refer to Sales Advisor for details of your selected plot. Computer generated image shown overleaf. External finishes, landscaping and configuration may vary from plot to plot. Please refer to Sales Advisor for further details. All dimensions are approximate and should not be used for carpet sizes, appliance spaces or furniture. We operate a policy of continuous improvement and individual features such as kitchen and bathroom layouts, doors, windows, garages and elevational treatments may vary from time to time. Consequently these particulars should be treated as general guidance only and do not constitute a contract, part of a contract or a warranty. TN/CB/500/S00/S/01/E.