


Hornchurch

PHASE 2





WELCOME TO BELLWAY LONDON'S SECOND PHASE OF

1 & 2 BEDROOM APARTMENTS AND 3 BEDROOM GATE HOUSES
AT THIS POPULAR NEW DEVELOPMENT IN HORNCHURCH

CONTENTS

INTRODUCTION	2
LOCATION	4
TRAVEL CONNECTIONS	6
YOUR NEW HOME	14
DEVELOPMENT LAYOUT	22
ABOUT BELLWAY	24
CONTACTS AND MAP	34







St George's Park occupies an important, historic site close to the centre of Hornchurch which played a key role in the Battle of Britain, housing RAF airmen during the Second World War.

The first phase of apartments and houses was launched Autumn 2019 and proved extremely popular with people looking for a contemporary new home. Phase 2 comprises a collection of brand new and refurbished apartments plus four semi-detached gate houses.



AN UNRIVALLED LOCATION

St George's Park occupies a fantastic location right at the heart of Hornchurch, yet surrounded by beautiful open space. All the amenities of the town centre are just minutes from your door, including shopping, schools, bars, restaurants and excellent links to central London in as little as 45 minutes.



PERFECTLY PLACED AND WELL CONNECTED

EXCELLENT LINKS INTO THE CITY AND ACROSS THE COUNTRY

A home at St George's Park couldn't be better suited for professionals working in London. Hornchurch Underground Station sits on the District Line and is an easy eight-minute walk away. This connection not only provides a direct route into the heart of London, making the daily commute as hassle-free as possible, but it also opens up a gateway to the rest of the city and its wider connections. This means that whether it's London, the UK or the rest of the world, it's all within reach from St George's Park.



STANDREWS











3 Squad Fitness

STATIONS

London Underground London Overground

Emerson Park

5

5

S<u>t</u> George's Parl

LANGTONS

HORNCHURCH

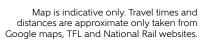
RESTAURANTS 1 The Cranleigh restaurant

2 Zizzi Italian restaurant 4 Harrow Lodge 3 Sortie Grill & Bar Leisure Centre Mediterranean restaurant **5** Gymophobics

- 4 Le Moulin café 6 Hacton Park 5 Tandoori Lounge Indian Outdoor Gym
- restaurant 6 Sukhothai Thai restaurant

- 1 The Railway Hotel
- 2 Sutton Arms 3 Fatling Hornchurch
- 4 J.J. Moons 5 The Hop Inn Micropubs
- **6** The Compasses





ST GEORGE'S PARK ST GEORGE'S PARK

ON YOUR **DOORSTEP**

GET INVOLVED IN THIS ECLECTIC MIX OF FLAVOURS, FASHION, ARTS AND COMMUNITY

Hornchurch's well-appointed town centre provides all the essentials you could need, along with much more. The weekly shop is easily taken care of by a selection of well-known supermarkets and the High Street plays home to a number of leading banks, pharmacies and a post office. Additionally, there is a choice of local dental and GP surgeries for added peace of mind.

If you're looking for a bit of culture, you're certainly in the right place. Hornchurch is proud to have established itself as Havering's cultural centre with renowned theatres and entertainment, plus an extensive library on North Street. All this is perfectly complemented by a diverse selection of bars, restaurants and cafés that are just waiting to be enjoyed.







its fantastic range of restaurants. Diners are spoilt for choice with menus that include authentic Italian, traditional British, aromatic Thai, flavoursome Indian and succulent Turkish grills.







QUEENS THEATRE

This renowned theatre attracts audiences from near and far with its extremely popular productions. Its 500-seat auditorium hosts a wide variety of shows including theatre, comedy, music and kids' entertainment.



EXPLORING THE CAPITAL

IF YOU ARE LOOKING TO ENJOY THE BUZZ OF ONE OF EUROPE'S MOST EXCITING CITIES, ST GEORGE'S PARK PROVIDES AN EXCELLENT LOCATION FROM WHICH TO GET STARTED



CANARY WHARF

(1) 39 minutes on foot

Canary Wharf is not just one of London's most famous skyscrapers and it's certainly not just all about business. This area is packed full of some of the best shopping, most delicious restaurants and most glamorous bars in the whole of London - so treat yourself to something special.



ST GEORGE'S PARK

WESTFIELD STRATFORD

(*) 41 minutes on foot

Westfield Stratford is a veritable shopaholic's heaven with hundreds of stores to choose from, but that's not all there is to enjoy. The bowling alley, cinema, kids' activities, special events and a wide range of bars and restaurants provide enough excitement for everybody.



THE CITY

(†) 45 minutes on foot

The Square Mile is London's historic and financial hub and, along with the Bank of England, contains some of the capital's most interesting landmarks. Spend a day marvelling at spectacular architecture and sampling culinary delights at one of the area's top-class restaurants.



THE 02

🕅 47 minutes on foot

The O2 is an entire district that is dedicated to just one thing: entertainment. Although famous for London's biggest venue, the O2 Arena, it also offers a huge range of other things to do including a music club, cinema, exhibition space and plenty of bars and restaurants.



GREENWICH

(*) 55 minutes on foot

There is so much to love about Greenwich. Its leafy streets and friendly village atmosphere are guaranteed to charm, its vast park never fails to inspire, while its spectacular landmarks and remarkable museums provide a fascinating insight into London's extraordinary history.



WEST END

(x) 56 minutes on foot

The West End of London is known the world-over for its outstanding entertainment. This vibrant area contains many of the capital's most famous tourist attractions including art galleries, museums, exclusive shopping and the globally renowned West End theatres.

ravel times are approximate only from Google map

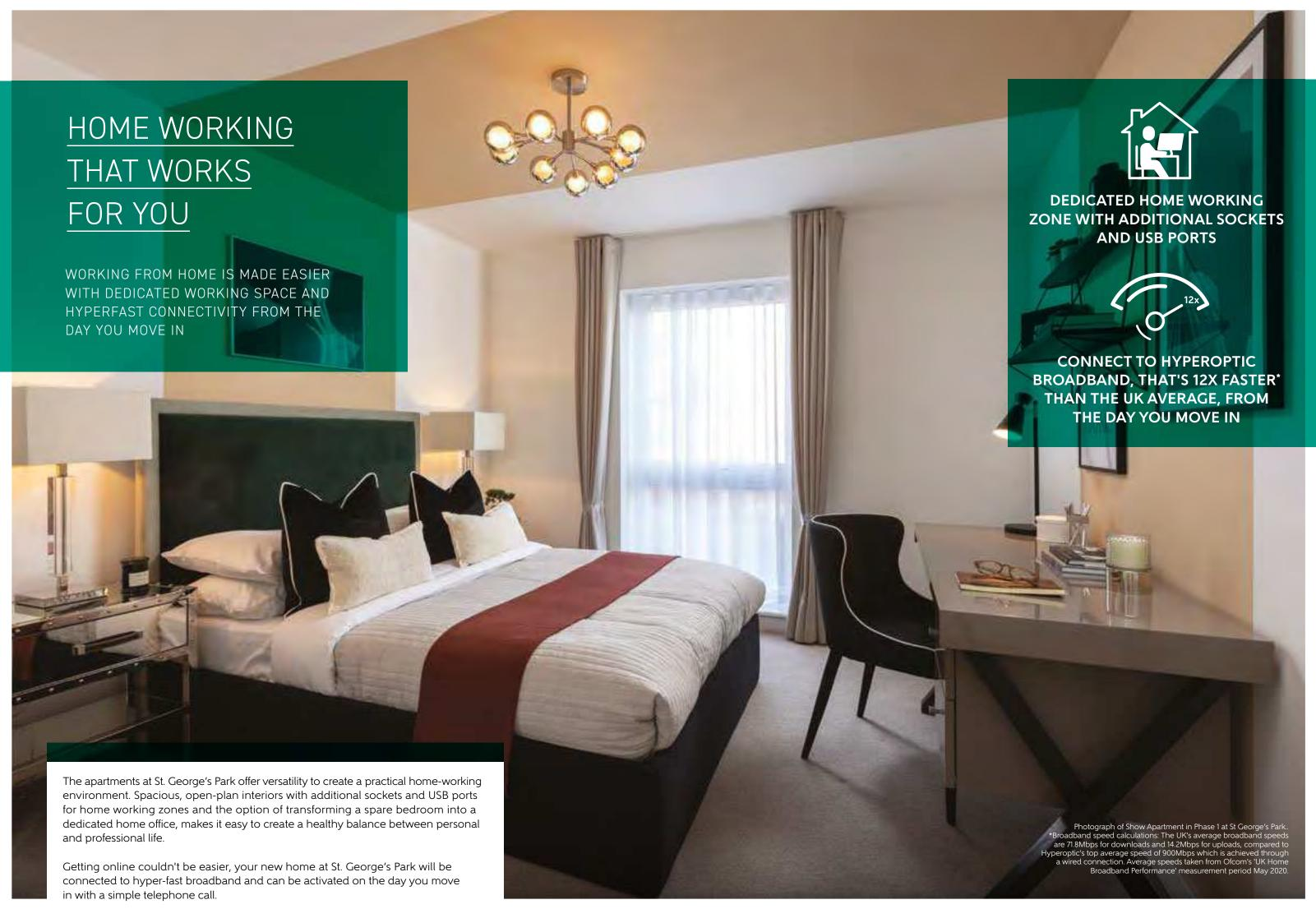












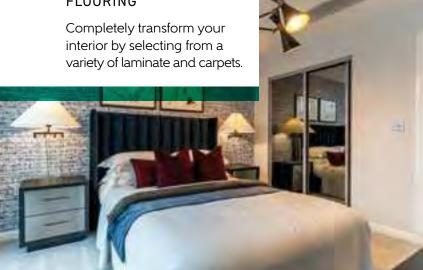
UPGRADE AND PERSONALISE YOUR HOME

TAILOR YOUR INTERIORS
TO REFLECT YOUR TASTE

Every Bellway home has been lovingly designed and crafted to provide a versatile living space that is simply begging to be turned from a blank canvas into a place to call home. It's for this reason that Bellway Additions offers you the opportunity to upgrade your interior specification to reflect your own personality.


We have a range of options available, from adding integrated appliances to upgrading your flooring and bathroom tiles. Once you have chosen your Additions we'll ensure they are all expertly fitted and finished by the time you move in, giving you the peace of mind that your new home will reflect your own personal taste from day one.

FLOORING














The options available may vary by development and orders can only be accepted up to certain stages of the construction process. Please ask your Sales Advisor to show you the full range of product upgrades available on your development and chosen home.

2 0

2 1

the installation of dimmer switches.



DEVELOPMENT PLAN

The site plan is drawn to show the relative position of individual properties. Not to scale. These addrawings and will not show land contours are gradients, boundary treatments, landscaping of local authority street lighting. Footpaths subject to change. For details of individual properties are availability please refer to our Sales Advisor. Hard are soft landscaping is indicative only.



A REPUTATION BUILT ON SOLID FOUNDATIONS

BELLWAY LONDON HAS BEEN BUILDING EXCEPTIONAL QUALITY NEW HOMES THROUGHOUT THE UK FOR OVER 75 YEARS, CREATING OUTSTANDING PROPERTIES IN DESIRABLE LOCATIONS

Bellway London has earned a strong reputation for high standards of design, build quality and customer service. From the location of the site, to the design of the home, to the materials selected, we ensure that our impeccable attention to detail is at the forefront of our build process.

We create developments which foster strong communities and integrate seamlessly with the local area. Each year, Bellway London commits to supporting education initiatives, providing transport and highways improvements, healthcare facilities and preserving - as well as creating - open spaces for everyone to enjoy.

Our high standards are reflected in our dedication to customer service and we believe that the process of buying and owning a Bellway London home is a pleasurable and straightforward one. Having the knowledge, support and advice from a committed Bellway London team member will ensure your home-buying experience is seamless and rewarding, at every step of the way.

Bellway London abides by the New Homes Quality Code, an independent industry code established to champion quality new homes and deliver better outcomes for consumers.











THE RESIDENCE NINE ELMS

KEY FACTS

- 1, 2 and 3 bedroom apartments and penthouses
- Podium gardens
- 24 hour concierge
- Private residents' gym
- Meeting suite
- Media room
- Secure car parking
- Opposite the new US Embassy
- Walking distance to new Nine Elms Zone 1 station



$\frac{\mathsf{EXPLORER'S}\;\mathsf{WHARF}}{\mathsf{LIMEHOUSE}}$

KEY FACTS

- 1, 2 and 3 bedroom waterside apartments
- Residents' gym
- Concierge
- Landscaped podium and roof gardens
- Walking distance to Westferry DLR



2 8

LEGACY WHARF STRATFORD

KEY FACTS

- 1, 2 and 3 bedroom apartments
- Concierge
- Fitness centre
- Communal gardens and play areas
- Part of the regeneration of Stratford
- Walking distance of Pudding Mill Lane DLR



DOCKSIDE TURNBERRY QUAY

KEY FACTS

- 1, 2 and 3 bedroom apartments with panoramic views of Canary Wharf
- Concierge
- Parking
- Commercial space
- Walking distance to Crossharbour DLR

ST GEORGE'S PARK ST GEORGE'S PARK

HAYES

£395K

£175k towards improving public open space £175k towards carbon offset

BUILDING COMMUNITIES

Our contribution extends beyond building new HBF-awarded five star homes. We are proud to support local community projects and invest in facilities and infrastructure. This includes improvements towards transport connections, green open spaces and leisure facilities, funding towards education and providing affordable new homes. In turn, this also helps to create new jobs for local people and help boost the local economy.

> **OLD ISLEWORTH** OVER £1.1 MILLION

> £319k towards local infrastructure £318k towards local employment

NINE ELMS OVER £29 MILLION

£10 million towards affordable housing £109k towards local employment

CROYDON OVER £1 MILLION

£242k towards carbon offset

£239k towards local employment and training

SYDENHAM OVER £1.5 MILLION

including

£591k towards local infrastructure £532k towards employment

FOREST HILL £624K

including £253k towards local infrastructure £167k towards Crossrail

JOB

MBE

POPLAR OVER £1 MILLION

including £932k towards local infrastructure £62k towards local employment



£2.1 million towards local infrastructure £150k towards local workplace contribution

DAGENHAN



including

£3.4 million towards local infrastructure £1.5 million towards education



WOOLWICH £612K

£408k towards local infrastructure £97k towards carbon offset



DARTFORD OVER £6 MILLION

towards local

BEXLEYHEATH £4.9 MILLION

towards local infrastructure

STRATFORD OVER £1.5 MILLION

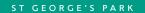
including

£1.1 million towards local infrastructure £400k towards public realm

TOTAL CONTRIBUTIONS £58,847,989

GREENWICH OVER £2.5 MILLION

including £1.5 million towards education and community projects





SHARMIN & GERGO

SHARMIN AND GERGO RECENTLY FOUND THEIR DREAM TWO-BEDROOM APARTMENT AT BELLWAY LONDON'S NEARBY BECKTON PARKSIDE DEVELOPMENT.



"It was only when we looked around Beckton Parkside that we were sure of what we wanted – it ticked all the boxes. There was also something about owning a new-build home that was really attractive to us," says Sharmin.

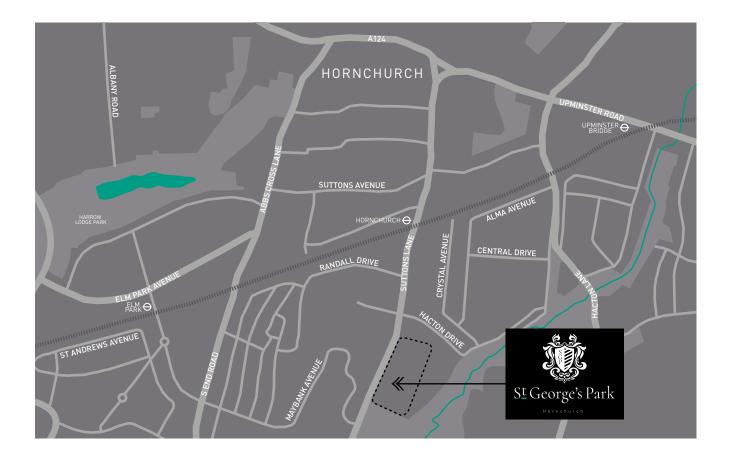
"We are really looking forward to the summer when the weather gets a bit better, so we can take full advantage of the garden and meet more of our neighbours."

Describing how their lives have changed since moving in, Sharmin said: "I think the main thing is how happy we are. Having our own space was a really big thing for us and we feel much more content now that we have achieved it.

"The customer service we received was amazing. I have already recommended Bellway to my friends and family who are also looking to purchase their first property soon."



SUTTONS LANE, HORNCHURCH RM12 6RS



Bellway London

Bellway Homes Limited (Thames Gateway Division), Bellway House, Anchor Boulevard, Crossways Business Park, Dartford, Kent DA2 6QH

Telephone: 01708 914 190 | www.bellwaylondon.co.uk | @@bellwaylondon | 🌎bellwaylondon

Please note that while every effort has been taken to ensure the accuracy of the information provided within this brochure, particulars regarding local amenities and their proximity should be considered as general guidance only. Computer generated images are shown for illustrative purposes only. The identification of schools and other educational establishments is intended to demonstrate the relationship to the development only and does not represent a guarantee of eligibility or admission. Journey times are representative of journeys made by car unless stated otherwise and may vary according to travel conditions and time of day. Sources: Google, The AA, National Rail and Transport for London. The particulars in this brochure are for illustration only. We operate a policy of continuous improvement and individual features such as kitchen and bathroom layouts, doors, windows, garages and elevational treatments may vary from time to time. Consequently, these particulars should be treated as general guidance only and do not constitute a contract, part of a contract or a warranty. All maps are for illustrative purposes only and not to scale. 00524-51/11/23.

FLOORPLANS

